Year 1

SECTION

MARGINAL AND ABSORPTION COSTING, BREAK-EVEN ANALYSIS & BUDGETARY CONTROL OPERATIONS



Cost Accounting

Analysing Information for Control and Decision-Making

Introduction

This section focuses on techniques for cost analysis which is essential for decisionmaking and control in organisations. It covers two key costing methods: marginal costing and absorption costing, explaining their concepts, differences and significance in decision-making. The section also examines break-even analysis, including its assumptions, limitations and importance in identifying the point where total revenue equals total costs. Finally, it discusses budgetary control, emphasising its role in planning and monitoring financial performance against set objectives. By the end of the section, you will be able to apply these techniques to analyse costs effectively for various managerial purposes.

At the end of this section, you will be able to

- Explain the concepts of marginal and absorption costing and their importance
- Explain the concept of break-even analysis, its assumptions and importance
- Explain budgetary control and its importance in planning

Key Ideas:

- Marginal Costing is a costing technique where only variable costs are considered when making decisions. Fixed costs are treated as period costs and not allocated to individual products. This method helps in analysing the impact of production changes on profitability.
- Absorption Costing is a costing method where both variable and fixed manufacturing costs are allocated to products. This approach ensures that all costs of production are absorbed by the products, which affects inventory valuation and profit reporting.
- Break-even Analysis is a financial calculation used to determine the point at which total revenues equal total costs, resulting in neither profit nor loss. It helps in assessing the minimum sales required to cover fixed and variable costs.
- Budgetary Control is the process of comparing actual financial performance with budgeted figures to ensure that an organisation remains within its financial plan. It involves planning budgets, monitoring performance and making adjustments as needed to achieve financial goals.

MARGINAL AND ABSORPTION COSTING

Here, we will concentrate on marginal and absorption costing as a costing technique. We will identify some of the advantages and disadvantages of using these costing techniques.

Marginal Costing

This is a technique in which variable costs are charged to cost units and the total fixed costs of the period are written off in full against the aggregate contribution.

Marginal costing, also known as direct costing or the contribution approach, distinguishes between variable costs and fixed costs. The marginal cost of a product is the sum of all variable costs incurred on the product.

Advantages Of Marginal Costing

- **1**. Marginal costing can be combined with standard costing and budgetary control to make the control mechanism more effective.
- 2. A clear-cut division of costs into fixed and variable elements makes the flexible budgetary control system easy and effective; thereby, facilitating greater practical cost control.
- **3.** It helps profit planning through break-even charts and profit graphs. Comparative profitability can easily be assessed and brought to the notice of management for decision-making.
- 4. It helps in the pricing of products.
- 5. It is an effective tool to support decision making.

Disadvantages Of Marginal Costing

- 1. It is often challenging to clearly separate all costs into fixed and variable categories.
- 2. In marginal costing, more emphasis is placed on sales. This can lead to the production process being treated as less important.
- **3.** Leaving out fixed costs when valuing inventory does not make much sense. This is because these costs are also part of the production process.
- 4. It is unrealistic to base pricing decisions solely on contribution.

Absorption Costing

Absorption costing is an accounting method that captures all manufacturing costs associated with the production of one unit of goods. It includes the cost of materials, labour and overheads. It is commonly referred to as the Full Costing Method.

Advantages Of Absorption Costing

- **1.** It is widely used and easy to understand.
- 2. Absorption costing recognises the importance of including fixed production costs when determining product cost and a suitable pricing policy.
- 3. Absorption costing will more accurately show profit compared to variable costing.
- 4. Absorption costing conforms with accrual and matching accounting concepts which require matching costs with revenue for a particular accounting period.
- 5. Absorption costing avoids the separation of costs into fixed and variable elements which cannot be easily and accurately done.
- 6. The process of allocating and apportioning fixed factory overheads to cost centres or departments makes managers more responsible for the costs and services provided to their centres/departments.

Disadvantages of Absorption Costing:

- **1.** It can lead to wrong decision-making when irrelevant costs are taken into consideration.
- 2. Fixed costs are treated as product costs which can inflate inventory valuations during periods of low production.

Activity 10.1

- **1.** In pairs discuss the meaning of marginal and absorption costing and agree on a definition of each process.
- 2. Identify the differences between marginal and absorption costing.
- **3.** Explain four advantages and four disadvantages of both marginal and absorption costing
- **4.** Make a poster presentation of your responses and share with another group for feedback. Think about how to clearly present your answers.

THE CONCEPT OF BREAK-EVEN ANALYSIS, ITS ASSUMPTIONS AND IMPORTANCE

Break-Even Analysis

Break-even analysis or cost volume profit analysis (CVP) is the study of the relationship between costs, volume and profit at different levels of activity. It is a system of analysing cost into fixed and variable components to determine the probable profit at any given level of activity.

Break even analysis can be shown graphically. An example is included below

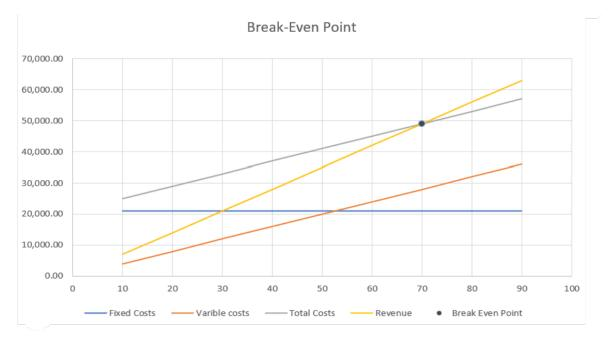


Fig. 10.1: Graphical presentation of Break-even analysis

Assumptions Under Break-Even Analysis

- **1**. All costs can be segregated into fixed and variable.
- 2. The selling price per unit remains constant irrespective of the levels of activity.
- 3. Production volume is equal to sales volume.
- 4. The only factor that affects cost and revenue is volume (output)
- 5. The analysis relates to one product or to a constant product mix
- 6. Production methods (technology) will remain constant.
- 7. Fixed cost per period will remain the same and variable cost in total will vary with the level of activity.
- 8. There is no change in the general price level.

Terms Used in Break-Even Analysis

1. Break-even point

This is the point at which total cost is equal to total sales revenue. It can be calculated in units of production and revenue.

2. Contribution

Contribution is the excess of sales over variable costs. It shows how much a product is contributing towards fixed costs and profits. It is calculated as sales less variable cost.

3. Margin of safety

The margin of safety is the excess of sales or output over the break-even point. It indicates how much sales can fall before the business starts incurring losses.

4. Angle of incidence

This is the angle where the sale revenue line and total cost line meet on the break-even chart (or graph). This angle is formed from the start of the break-even point and shows the rate at which a company is making profits. The bigger the angle of incidence, the higher the rate of profits.

Advantages/Uses of Break-Even Analysis

- **1.** It helps in setting target profits
- 2. It helps in setting selling prices
- 3. It assists in determining the changes in selling price and its impact on profit.
- 4. It can be used to work out the amounts involved in obtaining a particular volume of output
- 5. It shows at what point the level of sales will start to generate profit on costs

Limitations of Break-Even Analysis

- **1.** Not all costs can be divided into fixed and variable
- 2. It relies on a number of assumptions that may not always be true:
 - The assumption that fixed cost remains- in the long run, fixed costs can become variable.
 - The assumption that variable costs per unit remain constant- quantity discounts can change the variable cost per unit.
 - The assumption that technology for production remains the same.

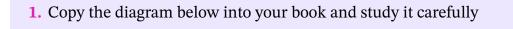
Activity 10.2

- **1.** In pairs, discuss the meaning of break-even analysis.
- 2. Identify and explain the assumptions of break-even analysis.
- **3.** Write down four (4) advantages and four (4) limitations of break-even analysis.
- 4. Compare your responses with another pair for discussion and feedback.

You may wish to record your answers in a worksheet similar to the one below:

Break-even analysis	
Definition	
Assumptions	
Advantages	Limitations
Auvantages	

Activity 10.3



I am the point at which total cost equals total sales revenue. I can be calculated in units of production and revenue

I am an angle where the sales revenue line and total cost line meet. I show the rate at which a company is making profits. The bigger my angle, the higher the rate of profits

I am the excess of sales or output over the break-even point. I indicate how much sales can fall before the business starts incurring losses

I am the excess of sales over variable costs. I show how much a product is contributing towards fixed costs and profits. I am calculated by subtracting Contribution Absorption Costing Break-Even Point Marginal Costing Angle of Incidence

Margin of Safety

- 2. Draw lines to match the definitions in the boxes on your left to the appropriate term in the boxes on your right.
- 3. Compare your answers with that of your colleague for feedback.

Extended task 1

Answer the following questions to support the review of your learning:

- 1. Explain marginal and absorption costing.
- 2. Explain break-even analysis.
- 3. Identify and explain the assumptions underlying break-even analysis.

Explain how break-even analysis supports decision making.

BUDGETARY CONTROL AND ITS IMPORTANCE IN PLANNING

In this segment, we are going to look at the meaning, objectives and process of budgetary control. The importance of budgetary control in planning will also be covered as we highlight some of its advantages and disadvantages.

Budgetary Control

Budgetary control is a system of controlling costs, which includes the preparation of budgets, establishing responsibilities of departments, comparing the performance with the budget and acting upon the results to maximise profits.

The process of budgetary control

- **1**. Preparation of various functional and subsidiary budgets.
- 2. Coordination of the subsidiary budgets into a master budget.
- 3. Continuous comparison of actual performance with budgetary performance.
- 4. Revision of budgets in the light of changing circumstances.

Objectives of Budgetary Control

- **1.** To establish a plan or budget covering all activities of a business to decide the policies and objectives of the business.
- 2. To fix in monetary terms the objective which the business has set out to achieve within a period.
- **3.** To enable management to put in place a system of control to ensure that work is progressing as per the plan.
- 4. To help management in planning how to efficiently use the resources of the business.
- **5.** It ensures coordination among departments who rely on each other to achieve the businesses' stated goals.

Advantages of Budgetary Control

- **1. Improved planning and forecasting**: Budgetary control enables organisations to plan their financial activities and forecast future results. This helps to identify potential problems and make corrections to the budget accordingly.
- **2. Increased efficiency**: It helps organisations to allocate resources more effectively, reduce waste and increase efficiency.
- **3. Better decision-making:** Providing detailed financial information facilitates better decision making at all levels of an organisation.

- **4. Increased accountability:** It assists in increasing accountability within an organisation by providing clear performance targets and measures of success.
- 5. Better cash flow management: This process gives organisations a clear understanding of their cash flow, helping them make informed decisions about managing their cash resources.
- **6.** Enhanced control and monitoring: It provides organisations with a systematic approach to monitoring and controlling their financial activities, reducing the risk of financial errors and mismanagement.

Disadvantages of Budgetary Control

- **1. Budgetary controls are based on estimates** Budgeting is based on a certain amount of estimation. A revision or modification of estimates should be made when variations from the estimates warrant a change of plans.
- 2. **Requires cooperation of all departments** The success of implementing budgets requires the cooperation and participation of all relevant members of an organisation.
- **3.** There is a need for flexibility Budgets are prepared in advance, based on estimates, for future use. Some changes may be required but the estimates may remain the same. Thus, flexibility becomes necessary for the success of the budget.
- 4. It is expensive The use of budgetary control techniques is expensive. It requires detailed analysis and planning. Most small organisations cannot afford the cost.
- **5.** It is time-consuming The installation of budgetary control takes substantial time. The budgeted plan must be explained to the responsible persons, who must be guided, trained on the fundamental steps, methods and purpose of budgetary control.

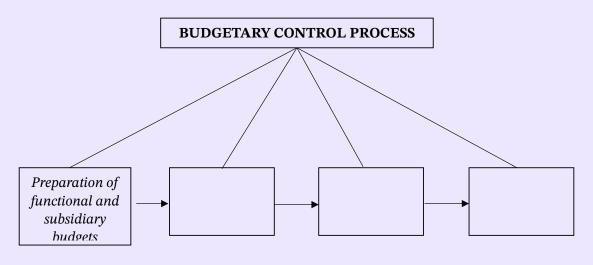
Activity 10.4

- **1.** In pairs, discuss the meaning of budgetary control and agree on its definition.
- 2. Identify and explain five (5) objectives of budgetary control.
- **3.** Write down four (4) advantages and four (4) disadvantages of budgetary control.
- 4. Compare your responses with another pair for feedback and discussion. You may wish to record your answers in a worksheet similar to the one below:

Budgetary control		
Definition		
Objectives		
1.		
2.		
3.		
5.		
4.		
5.		
Advantages	Disadvantages	
1.	1.	
2.	2.	
3.	3.	
4.	4.	
4.	4.	

Activity 10.5

1. Copy and complete the flow chart below to summarise the budgetary control process



2. Exchange your response with a colleague for feedback

Activity 10.6

1. You have been put in charge of organising an event as part of SRC Week celebrations and have been set a budget.

Working in groups, describe how you would apply the budgetary control process to this scenario in order to keep control of costs.

2. Record your response in MS Word and share with another group for feedback.

Extended task 2

Answer the following questions to support the review of your learning.

- 1. Explain budgetary control and its processes.
- 2. Analyse four (4) objectives of budgetary control.
- 3. Discuss the advantages and disadvantages of budgetary control.

Review Questions

- **1.** Compare and contrast the usefulness of marginal and absorption costing approaches.
- 2. Analyse the importance of variable costs in marginal costing and their impact on profitability.
- 3. What key conditions need to hold true for break-even analysis to work accurately?
- 4. As a financial management consultant, describe to a client how to practically set up and run a system for managing and controlling a budget in an organisation.
- 5. What are **four** key goals that organisations aim to achieve through effective budget management, and how do these goals help improve financial performance?

EXTENDED READING

- Eric Oduro (2012), Principles of Cost Accounting for Senior High Schools 4th Edition, Terror Publications. (Pages 225 – 366)
- Dadzie Barnabas (2013) Costing for "U", 5th Edition. Obuasi: For U Printing House (Pages 251-275)

REFERENCES

- **1**. Burns, J., Quinn, M., Warren, L. & Oliveira, J. (2013) Management Accounting. Maidenhead: McGraw Hill Education
- 2. Dadzie B. (2024) Costing for "U", 13th Edition. Obuasi: For U Printing House.
- **3.** Drury, C. (2015) Cost and Management Accounting: An Introduction. 8th Edition. London: Cengage Learning EMEA.
- **4.** Oduro E. (2012), *Principles of Cost Accounting for Senior High Schools* 4th Edition. Accra: Terror Publications
- 5. ICAG (2019), Study Text Introduction to Management Accounting
- 6. ICAI, Study Text Introduction to Cost and Management Accounting, India
- 7. NaCCa (2023), Business Studies Curriculum.

GLOSSARY

Allocation	The process of assigning specific costs to individual cost objects, such as products, departments, or projects, based on a reasonable basis or driver.
Apportionment	The distribution of indirect costs or overheads among different cost objects or departments in a fair and systematic manner. Apportionment is used to divide shared costs (such as administrative expenses) based on a predetermined formula or basis, ensuring that each department or product bears a proportionate share of the costs.
Cash Flow	The movement of cash into and out of an organisation over a specific period. In cost accounting, cash flow is crucial for understanding the liquidity and financial health of a business, as it reflects the cash generated from operations, investments and financing activities.
Forecasting	The process of estimating future financial outcomes based on historical data, trends and assumptions. In cost accounting, forecasting involves predicting future costs, revenues and other financial metrics to support budgeting, planning and decision-making.
Monetary	Pertaining to or measured in terms of money. In cost accounting, monetary considerations involve the financial aspects of costs, revenues and investments, focusing on their impact on an organisation's financial performance and position.
Quantity Discount	A reduction in the price of a product or service offered to customers who purchase in larger quantities. In cost accounting, quantity discounts are analysed to understand their effect on purchasing decisions, cost savings and overall financial performance.

ACKNOWLEDGEMENTS



List of Contributors

Name	Institution
Sittu Ahmed	Bolgatanga Technical University
Harriet Oduraa Idun Sagoe	Nsaba Presby SHS, Agona Nsaba
Emmanuel Asante Koree	St. Francis SHS, Akim Oda
Victoria Osei Nimako	SDA SHS